

Engine output (PS): | Machine weight (kg):

K008-5: 10.3 K008-5: 975 U10-5: 10.3 U10-5: 1,125

## Ultra-compact dimensions, enhanced oper zero tail swing...everything you need to ge

There's a lot to like about Kubota's new mini excavators. They're ultra-compact so you easily work in tight spots. They also have an improved control layout, and upgraded comfort features to keep you working efficiently and comfortably. Best of all, you can depend on these Kubota mini excavators to get the job done with speed and efficiency.



U10-5

# ator protection, t the job done.

#### **KUBOTA STAGE V ENGINE**

Highly trusted in the compact industrial machinery market, the efficient combustion created by our engine's unique Three Vortex Combustion System reduces exhaust emission and noise. Its layout also puts most components within easy reach for faster maintenance. Furthermore, it is now fully Stage-V compliant.





# PERFORM

Small in size, the Kubota mini excavators are big in performance and safety. From an adjustable track gauge and two-speed travel pedal (U10-5 only) to Engine Safety Start and a new boom-mounted LED work light, this mini excavator is designed for maximum performance and safety.

#### ADJUSTABLE TRACK GAUGE

With easy, single-lever operation, the K008-5 and U10-5's hydraulically adjustable track gauge reduces in seconds—down to 700 mm (K008-5) and 750 mm (U10-5)—to enable navigation in narrow spaces. Conversely, you can widen the track gauge all the way out to 860 mm (K008-5) and 990 mm (U10-5) to provide a substantial increase in stability (15% for the K008-5 and 7% for the U10-5), even while operating with hydraulic breakers. With the simple removal of one pin, its quick-fold blade adjusts in size instantly. When adjusted down, these mini-excavators can easily fit through most doorways, permitting access inside of buildings.

#### TWO-SPEED TRAVEL PEDAL (U10-5 only)

This pedal lets you easily switch between high and low speeds, so you can work at your own pace. Simply depress the pedal for high-speed travel, or release it for low speed. This feature makes travelling between onsite locations more efficient.



K008-5: **700 mm** U10-5: **750 mm** 

#### **DIGGING RANGE**

The Kubota mini excavators excel at digging, with surprisingly wide working and digging ranges for such compact excavators.

## HYDRAULIC CONTROL SYSTEM (U10-5 only)

The U10-5's hydraulic control system means smoother operation, improved feel, and an increase in digging productivity.

## BOOM CYLINDER PROTECTION DESIGN

Notice the clean, hose-free look of the K008-5 and U10-5's boom? That is because all of their hydraulic hoses are uniquely hidden and protected inside the boom. In addition, the boom cylinder is well protected due to its location at the top of the boom.



K008-5: **860 mm** U10-5: **990 mm** 

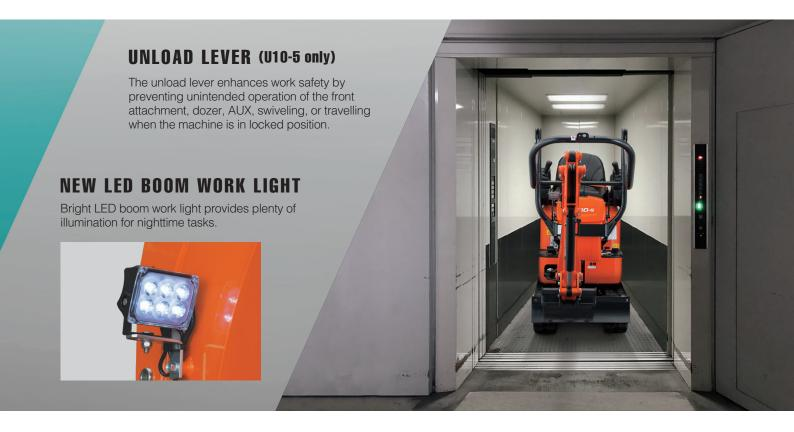
K008-5: **1,380 mm** U10-5: **1,550 mm** 

K008-5: 1,720 mm U10-5: 1.800 mm

## /SAFETY

#### **ENGINE SAFETY START**

The Engine Safety Start system prevents the engine from starting when the levers are lowered. This system prevents unexpected excavator and attachment movement when starting the machine.



#### SEAT BELT ALARM AND HIGH-VISIBILITY SEAT BELT

The bright orange seat belt is a visual reminder for site safety personnel to alert if the seatbelt is being worn before the starting of the engine by the operator. Should this be forgotten, a warning function will prompt the operator to fasten it.



#### **FOLDABLE ROPS**

For additional protection, a foldable rollover protective structure is fitted as standard. Folding the ROPS down lets you easily transport the mini excavator on lorries, and travel under doorways to work indoors.



## SERVICE/ SECURITY

Service and security go hand in hand to ensure that your mini excavator is always ready to go to work. Maintenance is simple, thanks to a full-opening engine cover that provides easy access to the engine and conveniently located and protected hydraulic service port pipes. And security? Provided by Kubota's sophisticated anti-theft system, of course.

#### **FULL OPENING ENGINE COVER**

The engine cover's tilt-up operation exposes most of the engine—providing easier access to components.



#### **BATTERY ISOLATOR**

The Kubota mini excavators are equipped with a battery isolator that helps to protect the entire electrical system from electrical faults.

## PROTECTED HYDRAULIC SERVICE PORT PIPES

With the K008-5 and the U10-5, you'll never need to replace the hydraulic service port pipes again.

To reduce the risk of damaging the hydraulic piping, the service port pipes are hidden inside the boom, and its service ports are conveniently located at the end of the boom.



#### TWO-PIECE HOSE DESIGN

When an on-site replacement of a dozer cylinder supply hose is necessary, its two-piece design simplifies the job.





#### **KUBOTA ANTI-THEFT SYSTEM**

Only programmed keys will enable the engine to start up.

Attempting to start with an un-programmed key will activate the plann. Its features include an elect to

alarm. Its features include an alert to remind the operator to extract the key after operation, and an LED to alert potential thieves that the system is activated.



#### **Standard equipment**

Model	K008-5	U10-5
Engine/Fuel system		
Kubota original engine	•	•
Double-element air cleaner	•	•
Battery isolator	•	•
Undercarriage		
180 mm rubber track	•	•
Variable track	•	•
2-speed travel		•
Double flange track rollers (piece number on each track)	2 pcs	3 pcs
Hydraulic system		
Pressure accumulator		•
Hydraulic pressure checking ports	•	•
1st auxiliary circuit (AUX1) via foot pedal control	•	•
Safety system		
Engine start safety system	•	•
Kubota original anti-theft system	•	•
Hydraulic lock system		•
Operating lever lock	•	

Model	K008-5	U10-5
Working equipment		
1 LED working light on the boom	•	•
Canopy		
ROPS (Roll-over Protective Structure, ISO3471)	•	•
Retractable orange seatbelt with alert function	•	•
Hydraulic pilot control levers with wrist rests		•

### **Optional equipment**

Model	K008-5	U10-5
Safety system		
Travel alarm	•	•
Others		
AUX1 2-way circuit	•	•
Bio oil	•	•
Special paint	•	•
Beacon light	•	•

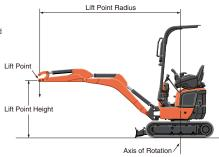
### **Lifting capacity**

<b>K008-5</b> kN (ton)									
Lift	Lifting	point radiu	s (1 m)	Lifting <sub>I</sub>	point radius	s (2 m)	Lifting p	oint radius	(2.5 m)
Point	Over-	-front	Over-side	Over-	-front	Over-side	Over-	-front	Over-side
Height	Blade Down	Blade Up		Blade Down	Blade Up		Blade Down	Blade Up	
2.0 m	-	-	-	1.9 (0.20)	1.5 (0.15)	1.2 (0.13)	-	-	-
1.0 m	-	-	-	2.0 (0.21)	1.5 (0.15)	1.2 (0.12)	1.7 (0.17)	1.0 (0.10)	0.8 (0.09)
0 m	6.0 (0.61)	3.8 (0.39)	2.9 (0.29)	2.2 (0.23)	1.3 (0.14)	1.1 (0.11)	1.5 (0.16)	1.0 (0.10)	0.8 (0.08)
-1.0 m	3.6 (0.37)	3.6 (0.37)	2.9 (0.30)	1.3 (0.13)	1.3 (0.13)	1.0 (0.11)	-	-	-

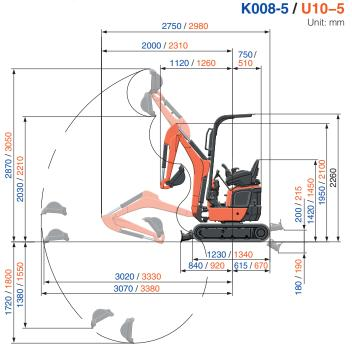
<b>U10–5</b> kN (ton)									
Lift	Lifting p	ooint radius	s (1.5 m)	Lifting point radius (2 m)			Lifting point radius (max.)		
Point	Over-	-front	Over-side	Over-	-front	Over-side	Over-	-front	Over-side
Height	Blade Down	Blade Up		Blade Down	Blade Up		Blade Down	Blade Up	
2.0 m	-	-	-	1.8 (0.18)	1.8 (0.18)	1.6 (0.16)	-	-	-
1.0 m	3.1 (0.31)	2.8 (0.28)	2.3 (0.24)	2.3 (0.24)	1.8 (0.18)	1.5 (0.15)	-	-	-
0.5 m	4.4 (0.45)	2.5 (0.26)	2.1 (0.21)	2.7 (0.27)	1.7 (0.17)	1.4 (0.14)	1.5 (0.15)	0.9 (0.10)	0.8 (0.08)
0 m	4.1 (0.42)	2.4 (0.24)	2.0 (0.20)	2.6 (0.27)	1.6 (0.16)	1.3 (0.14)	-	-	-
-1.0 m	2.6 (0.26)	2.4 (0.24)	2.0 (0.20)	1.7 (0.18)	1.6 (0.16)	1.3 (0.13)	-	-	

## Please note: \* The lifting capacities are based on ISO 10567 and do not exceed 75% of the static tilt load of the machine or 87% of the hydraulic lifting capacity of the machine.

\* The excavator bucket, hook, sling and other lifting accessories are not included on this table.



### **Working range**





<sup>\*</sup> Working ranges are with Kubota original bucket, without quick coupler.
\*Specifications are subject to change without notice for purpose of improvement.

#### **Specifications**

Model		K008-5	U10-5
Operating weight*1	kg	1050	1200
Bucket capacity std. SAE/CECE	m³	0.022 / 0.018	0.024 / 0.020
Bucket width (with side teeth / without side		368 / 350	398 / 380
Engine	e teetil)	300 / 330	390 / 3000
Model		D722-E4-BH-4	D722-E4-BH-5
Type		Water-cooled diesel engine E-TVCS	Water-cooled diesel engine E-TVCS
Output ISO 14396	PS (kW) / rpm	10.3 (7.6) / 2050	10.3 (7.6) / 2050
Output ISO 9249 NET	PS (kW) / rpm	10.2 (7.5) / 2050	10.2 (7.5) / 2050
Number of cylinder	rs (kw)/ipili	3	3
Bore × Stroke	mm	67 × 68	67 × 68
	CC	719	719
Displacement	CC	719	7 19
Dimensions		0750	2000
Overall length	mm	2750	2980
Overall height	mm	2260	2260
Swivelling speed	rpm	8.3	8.3
Rubber shoe width	mm	180	180
Tumbler distance	mm	900	1010
Dozer size (width × height)	mm	700 / 860 × 200	750 / 990 × 200
Hydraulic pumps			
P1, P2		Gear pump	Gear pump
Flow rate	ℓ/min	10.5 + 10.5	10.5 + 10.5
Hydraulic pressure	MPa (kgf / cm²)	16.2 (165)	17.2 (175)
P3		-	Gear pump
Flow rate	ℓ/min	<del>-</del>	3.1
Hydraulic pressure	MPa (kgf / cm²)	-	3.9 (40)
Max. digging force (arm / bucket)	kN (kgf)	4.5 (460) / 9.8 (1000)	5.4 (550) / 10.4 (1060)
Boom swing angle (left / right)	deg.	55 / 55	55 / 55
Auxiliary circuit			
Flow rate	ℓ/min	21	21
Hydraulic pressure	MPa (kgf / cm²)	16.2 (165)	17.2 (175)
Hydraulic reservoir	$\ell$	13.5	12.6
Fuel tank capacity	$\ell$	12	12
Max. travelling speed (low / high)	km/h	2	2/4
Ground contact pressure	kPa (kgf / cm²)	28.1 (0.28)	29.0 (0.30)
Ground clearance	mm	150	140
Noise level			
LpA / LwA (2000/14/EC)	dB (A)	76 / 90	77 / 90
Vibration*2			
Hand arm system (ISO 5349-1:2001)			
Digging / Levelling	m/s² RMS	<2.5 / <2.5	<2.5 / <2.5
Driving / Idling	m/s² RMS	<2.5 / <2.5	5.94 / <2.5
Whole body (ISO 2631-1:1997)			
Digging / Levelling	m/s² RMS	<0.5 / <0.5	<0.5 / <0.5
Driving / Idling	m/s² RMS	0.92 / <0.5	2.32 / <0.5



#### **KUBOTA EUROPE S.A.S.**

19, rue Jules Vercruysse Zone Industrielle - CS50088 95101 Argenteuil Cedex France Téléphone : (33) 01 34 26 34 34 Télécopieur : (33) 01 34 26 34 99

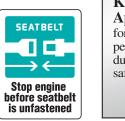
#### KUBOTA (U.K.) LTD

Dormer Road, Thame, Oxfordshire, OX9 3UN, U.K.

Phone: (44) 01844-268140 Fax: (44) 01844-216685

#### **KUBOTA Baumaschinen GmbH**

Steinhauser Straße 100 66482 Zweibrücken Deutschland Telefon: (49) 0 63 32 - 487 - 0 Fax: (49) 0 63 32 - 487 - 101







<sup>\*1</sup> With standard bucket ready for operation. Machine weight includes 75 kg operator.
\*2 These values are measured under specific conditions at maximum engine speed and can deviate, depending on the operating status.